archetype

F/

1D680000002

1D680000001

1D680000023 1D680000007

1D680S000001

1D680S000023

1D680S000007

Suspension accessory 1D680S000002

Insulation class:

Reference code: Structure

design Goodmorning Technology, 2010



Type: Suspension LED 12W warm white 2700° K, dimmable Lamps: Product use: Indoor Materials: Aluminium painted body, polycarbonate silkscreened shade. Colors: White, black, light blue, red Description: A lamp with a classic silhouette which screws into the lamp holder like a traditional incandescent bulb, even though it features a modern diode technology. The lamp has an external casing in aluminium and an internal diffuser in polycarbonate. Sandwiched between these two profiles are a warm white LED with an Edison E27 screwin fitting that allows the device to be connected to any standard lamp holder. A familiar gesture that leads to the

white

black light blue

white

black

red

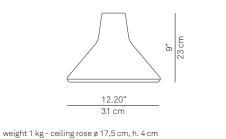
light blue

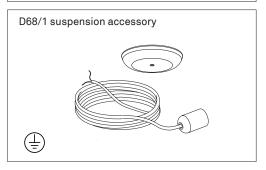
red

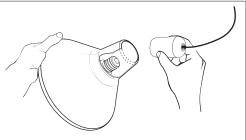
discovery of an option to standard incandescent lighting.



D68 - screw connection E27











www.luceplan.com www.insightmag.it